

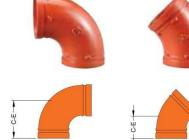
# MODELS 7110 90° ELBOW, REGULAR RADIUS 7111 45° ELBOW, REGULAR RADIUS 7112 22½° ELBOW 7113 11¼° ELBOW

Shurjoint grooved-end elbows are made of ductile iron per ASTM A536 Gr. 65-45-12 and or ASTM A395 Gr. 65-45-15. C-E dimensions are manufacturer's standard.

Shurjoint standard fitting pressure ratings conform to the ratings of Model 7707 couplings.



For Fire Protection pressure rating, listing, and approval information, refer to Data Sheet B-42 or visit **SHURJOINT** website, www.shurjoint.com for details or contact your **SHURJOINT** Representative.



90° Elbow









111/4° Elbow

WARRANTY

Full warranty terms can be found on www.shurjoint.com

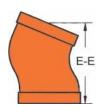
Models 7110 / 7111 / 7112 / 7113 Elbows  Nominal Pipe Pipe #7110 90º Elbows #7111 45º Elbows 7112 22½º Elbows #71							#7113 11 <sup>1</sup> /	7113 11¼º Elbows	
Size	O.D.	C-E	Weight	C-E	Weight	C-E	Weight	C-E	Weight
in	in	in	Lbs	in	Lbs	in	Lbs	in	Lbs
mm	mm	mm	Kgs	mm	Kgs	mm	Kgs	mm	Kgs
1	1.315	2.25	0.7	1.75	0.5			1.38	0.4
25	33.4	57	0.3	45	0.2			35	0.2
1¼	1.660	2.75	1.1	1.75	0.7	1.75	0.7	1.38	0.7
32	42.2	70	0.5	45	0.3	45	0.3	35	0.3
1½	1.900	2.75	1.3	1.75	0.9	1.75	1.1	1.38	0.7
40	48.3	70	0.6	45	0.4	45	0.5	35	0.3
2	2.375	3.25	2.0	2.00	1.5	1.88	1.6	1.38	1.0
50	60.3	83	0.9	51	0.7	48	0.7	35	0.4
21/2	2.875	3.75	2.6	2.25	2.1	2.01	2.6	1.50	1.6
65	73.0	95	1.2	57	0.9	51	1.2	38	0.7
76.1 mm	3.000	3.75	3.1	2.25	2.1	2.01	2.5	1.50	1.7
	76.1	95	1.4	57	0.9	51	1.1	38	0.8
3	3.500	4.25	4.3	2.50	2.9	2.25	3.1	1.50	1.8
80	88.9	108	2.0	64	1.3	57	1.4	38	0.8
101.6 mm	4.000	4.50	5.5						
101.0 11111	101.6	114	2.5						
100.0	4.250	5.00	5.5	3.00	4.4				
108.0 mm	108.0	127	2.5	76	2.0				
4	4.500	5.00	6.9	3.00	4.4	2.88	4.4	1.75	2.2
100	114.3	127	3.1	76	2.0	73	2.0	45	1.0
133.0 mm	5.250	5.50	9.0	3.25	5.9				
	133.0	140	4.1	83	2.7				
	5.500	5.50	9.5	3.25	6.4	2.88	6.5	2.00	4.5
139.7 mm	139.7	140	4.3	83	2.9	73	2.9	51	2.0
5	5.563	5.50	11.0	3.25	6.6	2.88	6.8	2.00	4.5
125	141.3	140	5.0	83	3.0	73	3.1	51	2.1
159.0 mm	6.250	6.50	13.2	3.50	8.4				
	159.0	165	6.0	89	3.8				

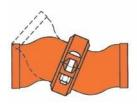


Models 7110 / 7111 / 7112 / 7113 Elbows									
Nominal Pipe	Pipe	#7110 90	<sup>0</sup> Elbows	#7111 45	0 Elbows	7112 221	∕₂º Elbows	#7113 11½	40 Elbows
Size	O.D.	C-E	Weight	C-E	Weight	C-E	Weight	C-E	Weight
in	in	in	Lbs	in	Lbs	in	Lbs	in	Lbs
mm	mm	mm	Kgs	mm	Kgs	mm	Kgs	mm	Kgs
165.1 mm	6.500	6.50	12.5	3.50	8.9	3.12	10.7	2.00	5.5
103.111111	165.1	165	5.7	89	4.0	79	4.9	51	2.5
6	6.625	6.50	12.8	3.50	8.9	3.12	9.3	2.00	5.5
150	168.3	165	5.8	89	4.0	79	4.2	51	2.5
8	8.625	7.75	28.7	4.25	19.0	3.88	17.8	2.00	10.1
200	219.1	197	13.0	108	8.6	98	8.1	51	4.6
10	10.750	9.00	53.1	4.75	34.2	4.38	39.0	2.13	22.1
250	273.0	229	24.1	121	15.5	111	17.7	54	10.0
12	12.750	10.00	81.0	5.25	49.5	4.88	43.0	2.25	27.3
300	323.9	254	36.7	133	22.5	124	19.5	57	12.4
200 JIS	8.516	7.75	27.2	4.25	18.5	3.88	13.9	2.00	9.3
200 313	216.3	197	12.4	108	8.4	98	6.3	51	4.2
250 JIS	10.528	9.00	52.8	4.75	34.2	4.38	22.5	2.13	22.1
200 010	267.4	229	24.0	121	15.5	111	10.2	54	10.0
300 JIS	12.539	10.00	77.0	5.25	49.5	4.88	33.7	2.25	27.3
300 313	318.5	254	35.0	133	22.5	124	15.3	57	12.4
14	14.000	11.00	77.5	6.00	48.4				
350	355.6	280	35.2	152	22.0				
16	16.000	12.00	94.6	7.25	96.8				
400	406.4	305	43.0	184	44.0				
18	18.000			8.00	102.5				
450	457.2			203	46.6				
20	20.000			9.00	120.2				
500	508.0			229	54.5				
24	24.000			11.00	184.1				
600	609.6			280	83.5				

## MODEL 7112G 221/2° ELBOW, Goose Neck Design

Two model 7112G elbows in combination with a coupling will serve as a universal joint and is ideal for instances where a pipe line is in need of a slight adjustment during make-up.











For Fire Protection pressure rating, listing, and approval information, refer to Data Sheet B-42 orvisit Shurjoint website, <a href="https://www.shurjoint.com">www.shurjoint.com</a> for details or contact your **SHURJOINT** Representative.

	Model 7112G	221/2° Elbow, Goose Neck De	sign
Nominal Pipe	Pipe	•	7112 22½° Elbows
Size	O.D.	E-E	Weight
in	in	in	Lbs
mm	mm	mm	Kgs
1½	1.900	3.75	1.3
40	48.3	95 G	0.6
2	2.375	3.75	1.3
50	60.3	95 G	0.8
2½	2.875	4.00	2.2
65	73.0	102 G	1.0
76.1 mm	3.000	4.00	2.2
70.111111	76.1	102 G	1.0
3	3.500	4.50	3.1
80	88.9	114 G	1.4
4	4.500	5.00	4.4
100	114.3	127 G	2.0
139.7 mm	5.500	5.00	6.5
100.7 111111	139.7	127 G	2.9
5	5.563	5.00	6.8
125	141.3	127 G	3.0
165.1 mm	6.500	6.25	11.0
103.111111	165.1	159 G	5.0
6	6.625	6.25	11.0
150	168.3	159 G	5.0
8	8.625	7.75	22.0
200	219.1	197 G	10.0
200 JIS	8.516	7.75	19.2
200 313	216.3	197 G	8.8



#### **MATERIAL SPECIFICATIONS**

### • Fitting body:

Ductile Iron castings to ASTM A536, Gr. 65-45-12 and or to ASTM A395, Gr. 65-45-15, min. tensile strength 65,000 psi (448 MPa).

#### Surface Finish:

Orange color painted or red RAL3000 color painted.

- ☐ Hotdip galvanized (Option).
- ☐ Epoxy coated in red RAL3000 or other colors (Option)

#### General Notes:

- Pressure Ratings for fittings conform to the working pressure of the coupling used to join the system.
- Listed and or Approved Pressures are pressure ratings for fire protection systems, tested and approved by various approval bodies. Please always
  refer to the latest approval data posted on the Shurjoint website.
- Field Joint Test: For one time only the system may be tested hydrostatically at 1½ times the maximum working pressure listed (AWWA C606 5.2.3).
- Warning: Piping systems must always be depressurized and drained before attempting disassembly and or removal of any components.
- The 10 Year Limited Warranty applies to manufacturing defects only and does not cover severe service/temperature applications or wear parts.
- Shurjoint reserves the right to change specifications, designs and or standard without notice and without incurring any obligations.

**Shurjoint** product specifications in U.S. customary units and metric are approximate and are provided for reference only. For precise measurements, please contact **Shurjoint** Technical Service. **Shurjoint** reserves the right to change or modify product design, construction, specifications, or materials without prior notice and without incurring any obligations to make such changes and modifications on **Shurjoint** products previously subsequently sold.